

// VOLUME 8
VVAYFINDING
SIGN SYSTEMS



graphic dimension

2019 ISSUE 1



TABLE OF CONTENTS

FLAT WAYFINDING WALL SIGNS DIRECTORIES PROJECTING SIGNS SUSPENDED SIGNS TRIANGULAR SIGNS DESK FRAMES	— 10 — 12 — 13
CURVED WAYFINDING WALL SIGNS DIRECTORIES PROJECTING SIGNS SUSPENDED SIGNS TRIANGULAR SIGNS DESK FRAMES	— 22 — 24 — 26
POSTER FRAMES PROJECTING SUSPENDED	—30 —32 —33
STANDING SIGN SOLUTIONS PYLONS & INFO CENTERS	 35





//Modern Flat Shape

//Round or Square Profile

//Black or Silver

//Customized Options



Perfect systems for directional guidance in offices, hospitals, retails, schools to help visitors navigate through the building with ease.

SignPro Systems® (SPS) provides affordable, modular wayfinding signage to the trade. From wall frames to self-standing pylon directories and everything in between, SignPro offers the directional indoor signage your clients need. SPS is proud to boast ever-increasing custom capabilities; we can build frames and signs suited to your exact specifications.



CURVED SYSTEM

//Sleek Curved Shape


//Black or Silver or combination thereof


//Customized Options

SignPro frames accommodate a multitude of sign substrates, from printed paper inserts mounted with your protective lens, to laminated prints, cut vinyl, photopolymer, ADA faces, engraved plastics, metal and more. We ensure to work with you based on the material best suited for the project.

Made in the USA // AFFORDABLE // FAST

INTRODUCTION





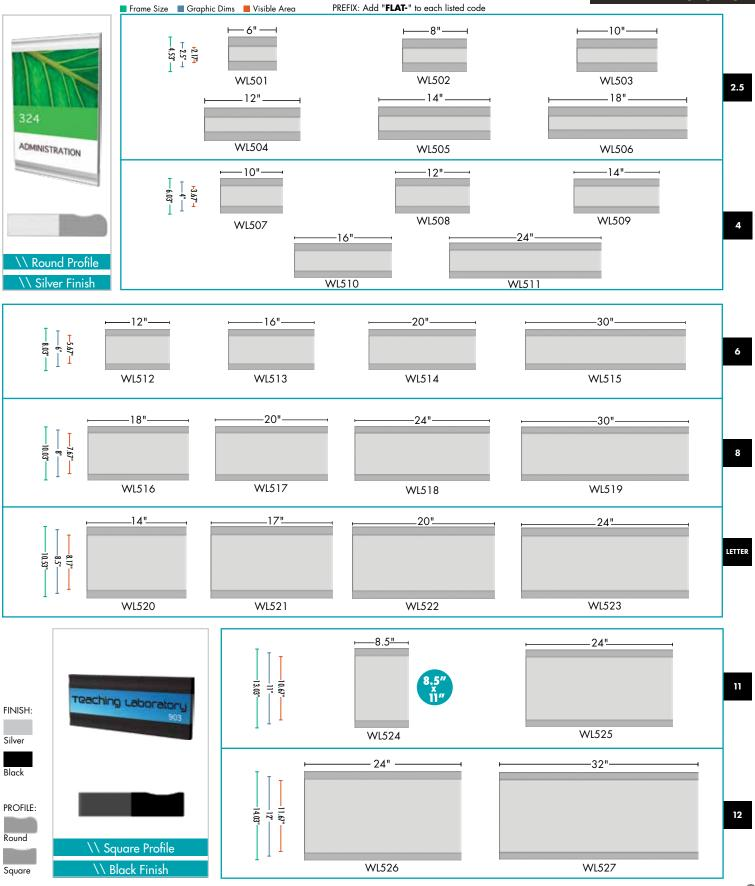
- \\ Aluminum frame extrusions are offered from 6" to 32" wide, at varying heights

 - \\ Frames are available in anodized silver or powder-coated black
 - \\ Plastic end caps are offered in gray or black

 - \\ Tape mounting included, holes are an additional cost
 - \\ Custom lengths available



TOP & BOTTOM










LEFT & RIGHT



LEFT & RIGHT














PORTRAIT

DIRECTORIES



- \\ Portrait style frame shape offered in choice of round or square-shaped
 - \\ Frames located on the left & right sides
 - \\ Configure the directory header to be placed as desired
 - \\ Frame color choice of anodized silver or black
 - \\ Dividing strips & end caps match the frame color of choice
 - \\ Inserts can be replaced individually
 - \\ Custom sizes available



FLAT

MULTI-PANEL

DIRECTORIES






24 8.03 51.2" x12 x12 10.03" 46.21" -4.5"→ ;2"₊ x10 **--6.53**"→ -41.84"x10 x10 -28.34"-31.80 -13.03" -16.67" **-**19.03" 23.29 25.65" 24" - 11" -17" -DIRM503 DIRM501 DIRM502 PREFIX: Add "FLAT-" to each listed code ■ Frame Size ■ Graphic Dims ■ Visible Area

- \\ Combine multiple frames with a top & bottom header
 - \\ Frames located on the left & right sides below the header
 - \\ Frame color choice of anodized silver or black
 - \\ Dividing strips & end caps match the frame color of choice
 - \\ Inserts can be replaced individually
 - \\ Custom sizes available

TOP & BOTTOM

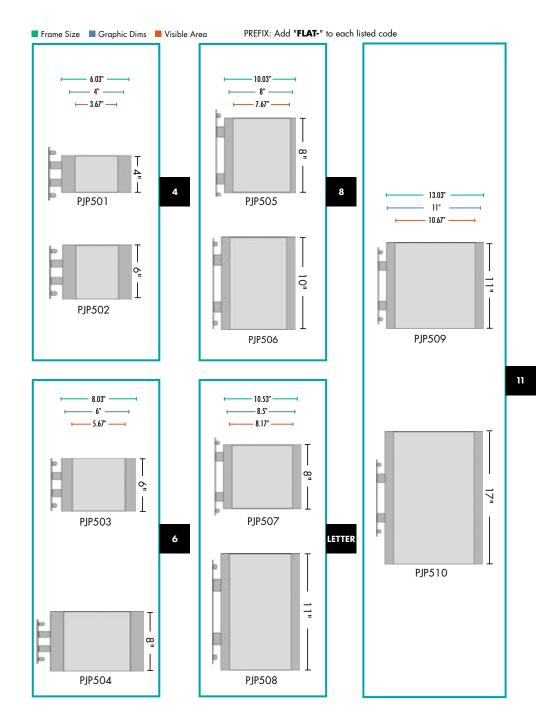
PROJECTING





LEFT & RIGHT

PROJECTING



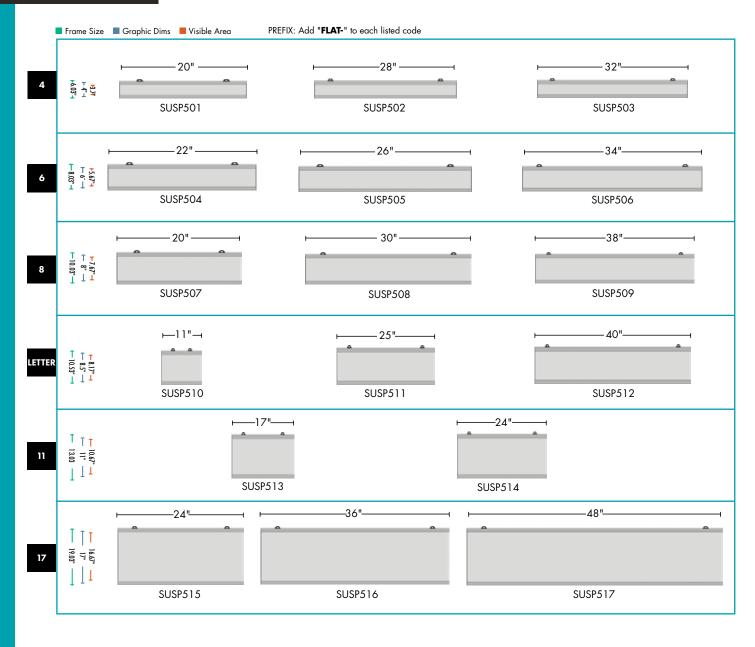


- \\ Double-sided flat projecting frames in portrait orientation
 - \\ Frames located on left & right sides
 - \\ Frame color choice of anodized silver or black
 - \\ Frames offered in choice of round or square-shaped
 - $\$ End caps match the frame color of choice
 - \\ Inserts can be replaced individually
 - \\ Comes with non-glare lens, fully assembled
 - \\ Custom sizes available



TOP & BOTTOM

SUSPENDED



- \\ Double-sided flat projecting frames in landscape orientation
 - \\ Frames located on top & bottom offered in anodized silver or black
 - $\$ Frames offered in choice of round or square-shaped
 - \\ End caps match the frame color of choice
 - \\ Inserts can be replaced individually
 - \\ Comes with non-glare lens, fully assembled
 - \\ Custom sizes available





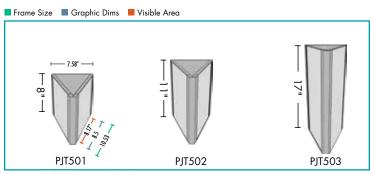
FLAT

TRIANGULAR

PROJECTING



- \\ Triangular frame shape offered in choice of round or square-shaped
- \\ Frames located on the left & right sides
- \\ Configure the directory header to be placed as desired
- \\ Frame color choice of anodized silver or black
- \\ Inserts can be replaced individually
- \\ Custom sizes available



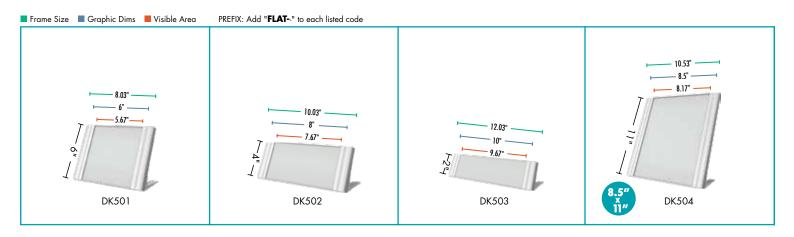
PREFIX: Add "FLAT--" to each listed code

DESK FRAMES

DESK



- \\ High quality standing desk frames with frames on left & right sides
- \\ Frame color choice of anodized silver or black
- \\ Frame shape offered in choice of round or square-shaped
- \\ Clear, non-glare lens and suction cup included
- \\ Custom sizes available







- \\ Aluminum frame extrusions are offered from 4" to 48" wide, at varying heights
 - \\ Frames are available in anodized silver or powder coated black
 - $\$ Plastic end caps are offered in gray or black

 - \\ Custom lengths available

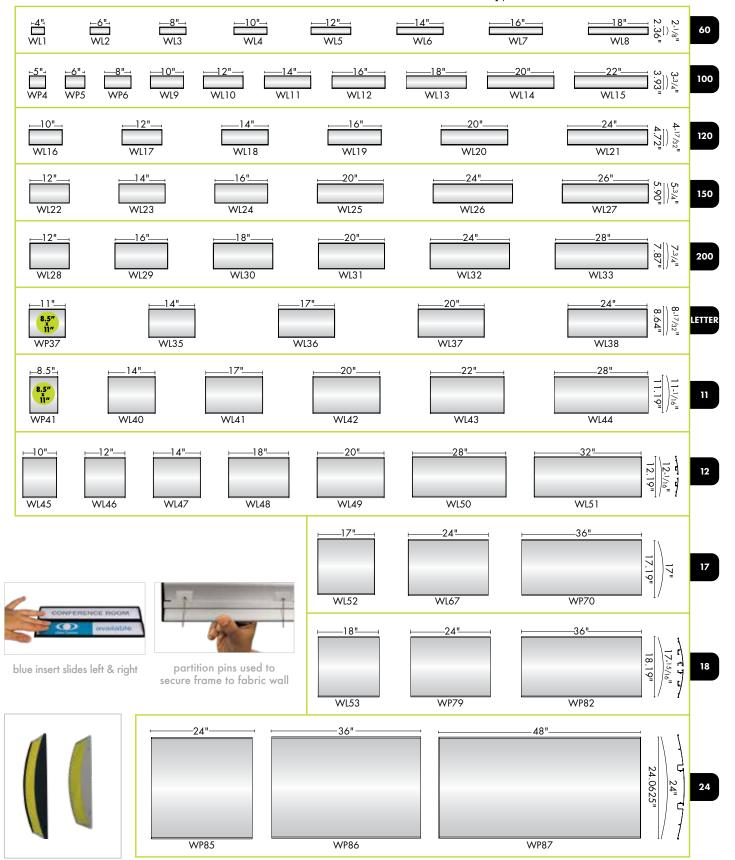






TOP-TO-BOTTOM

frame dimension graphic dimension



LEFT-TO-RIGHT



- \\ Frames are available in anodized silver or powder coated black
- \\ Frames come standard with a clear, non-glare lens
- \\ Tape mounting included, holes are an additional cost
- \\ Frames are ADA-compatible
- \\ Custom lengths available



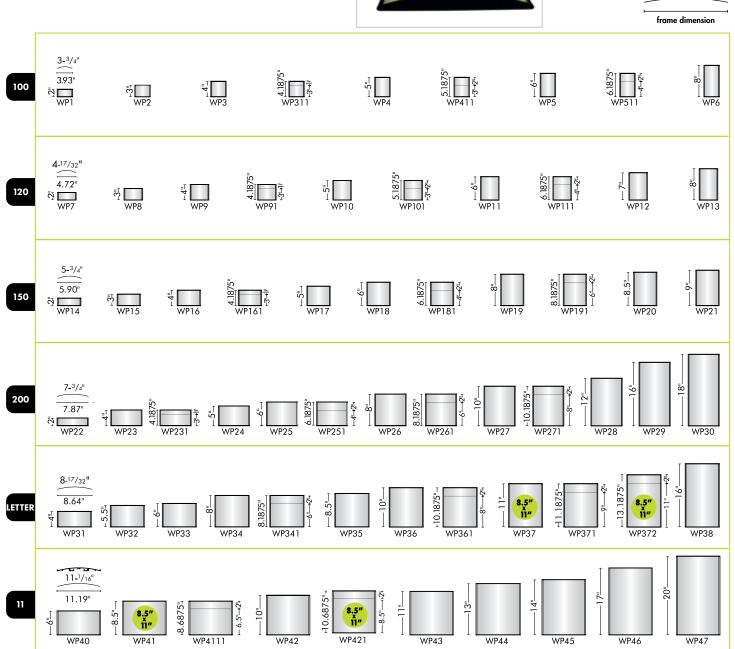




comes fully assembled

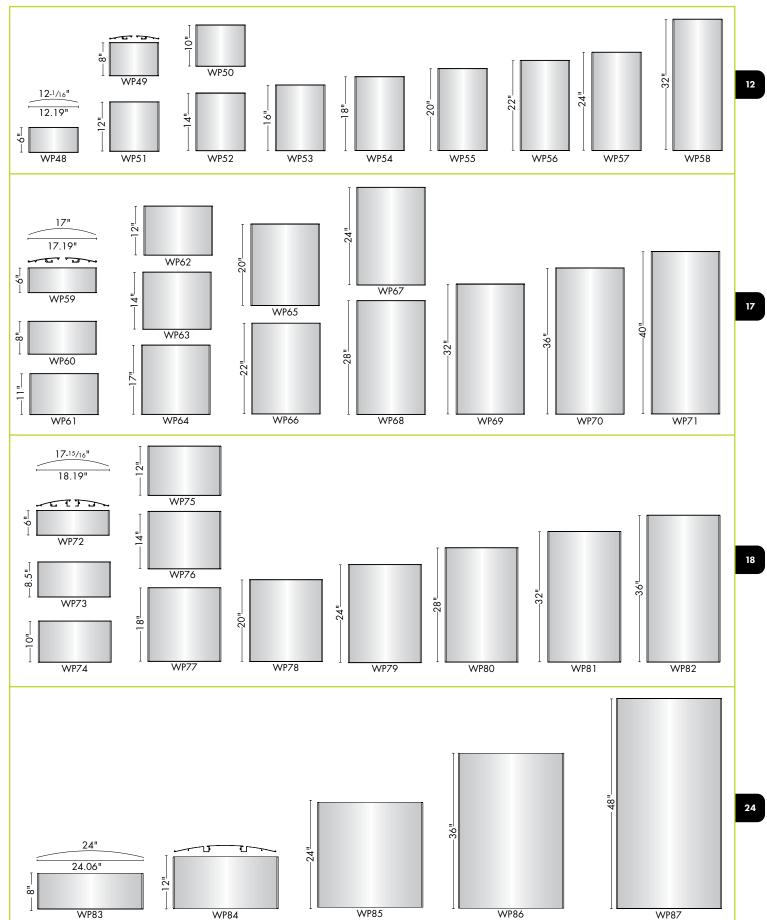






All length measurements apply to the extrusion only and exclude the end caps.



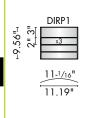


DIRP SERIES

DIRECTORIES



frame dimension







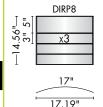






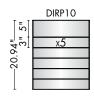


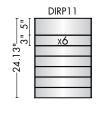


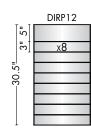





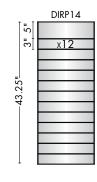
24





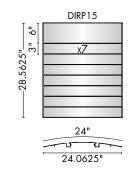


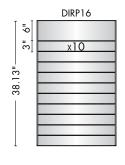


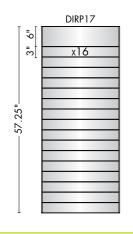




graphic is easily inserted before clear, non-glare lens







All length measurements apply to the extrusion only and exclude the end caps.

- \\ Dividing strips adhere to the frame and can be placed anywhere desired
 - \\ End caps located on top & bottom
 - \\ Inserts can be replaced individually
 - \\ Custom frame combinations & lengths available







DIRM SERIES


DIRECTORIES


- \\ Combine multiple vertical frames with a top-to-bottom curve header
 - \\ Vertical frames come with black dividing strips
 - \\ Inserts can be replaced individually
 - \\ Choice of black or gray end caps
 - \\ Custom frame combinations & lengths available



All length measurements apply to the extrusion only and exclude the end caps.







the non-glare lens is easily taken off with the suction cup for individual graphic replacement


DIRL SERIES


DIRECTORIES


- \\ Consists of multiple top-to-bottom curved frames combined
 - \\ End caps on left & right sides
 - \\ Comes as separate frames to mount to the wall individually
 - \\ Choice of black or gray end caps
 - \\ Custom frame combinations & lengths available











each frame allows for unique insert, available in custom widths up to 8'



the non-glare lens is easily taken off with the suction cup for individual graphic replacement



CASE STUDY

IN-SITUATION









Tri-State Memorial Hospital

This project was a great success. There is a sign type for every room and wayfinding location, and it was easy to customize and incorporate the signage into the entire design concept of the facility.

Signage Challenge

Tri-State Memorial Hospital was in need of a variable and consistent wayfinding and room identification system throughout the facility. The sign solution needed to offer a variety of functions, while remaining easy-to-read to assist doctors, patients and visitors in navigating the facility to different wings and specialty clinics.







photos courtesy of Signs Now #74

Signage Challenge

North Gibson School Corporation was in need of interior wayfinding signage for their high school to guide students, staff, and visitors to the right rooms and destinations.

The outcome is effective and aesthetically pleasing to everyone who visits. The signage blends well. It directly guides visitors, students and staff to their intended destinations.

PJL

PROJECTING

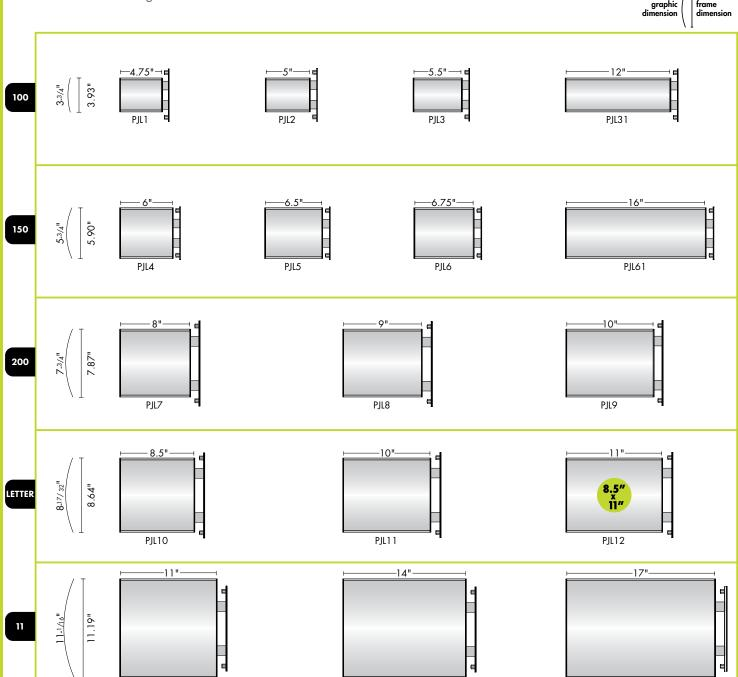
- \\ Double-sided, comes in landscape or portrait positions
 - \\ End caps on left & right sides
 - \\ Anodized silver or powder coated black frames
 - \\ Choice of black or gray end caps
 - \\ Comes with clear non-glare lens
 - \\ Custom lengths available





PJL15

graphic dimension frame dimension



PJL14

PJL13 All length measurements apply to the extrusion only and exclude the end caps.




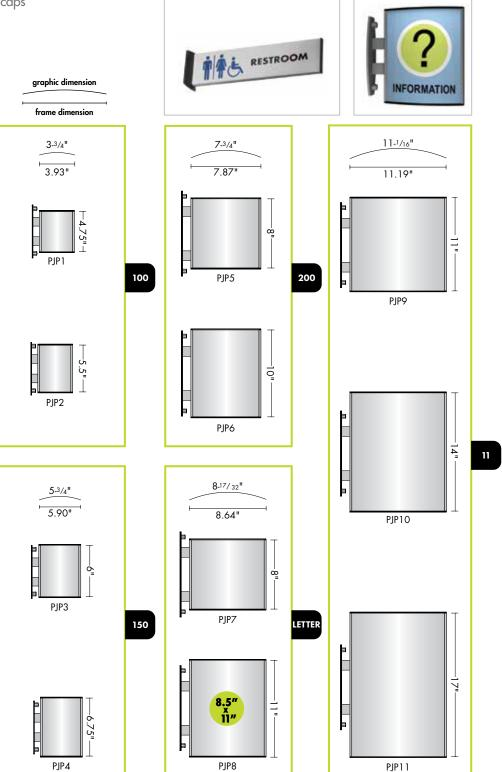
PJP

PROJECTING

- \\ Flat, double-sided, projecting signs
 - \\ Idea for cut vinyl applications
 - \\ Sliver finish with black plastic end caps
 - \\ Comes fully assembled
 - \\ Custom lengths available

PJF PROJECTING





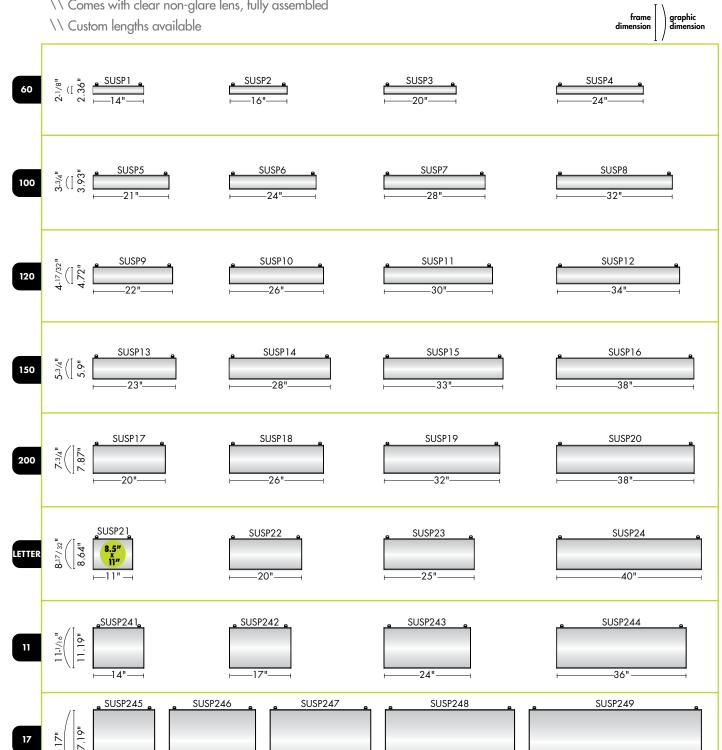
TOP-TO-BOTTOM

SUSPENDED

- \\ Suspended signs combine back-to-back extrusions
 - \\ Ideal for cut vinyl applications
 - \\ Choice of black or gray end caps
 - \\ Comes with clear non-glare lens, fully assembled







-28"

-36"


-48"·





TOP-TO-BOTTOM

SUSPENDED

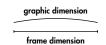


All length measurements apply to the extrusion only and exclude the end caps.

24" left-to-right curve



17" left-to-right curve



LEFT-TO-RIGHT

SUSPENDED

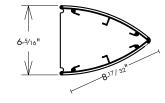
- \\ Available with a left-to-right curve orientation in both 24" and 17" widths
 - \\ Combined with the height of your choice
 - \\ Silver or black curved aluminum face, choice of black or grey end caps
 - \\ Comes complete with a clear, non-glare lens
 - \\ Comes fully assembled

PJT

TRIANGULAR

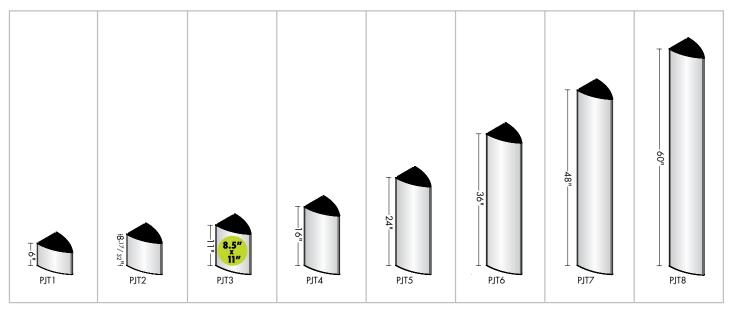
- \\ Triangular frames offered in two silver or black aluminum curved faces
 - \\ Black powder-coated steel end caps
 - \\ Mounting plates come standard with keyholes and round holes
 - \\ Available in eight standard heights
 - \\ Custom lengths available











TR

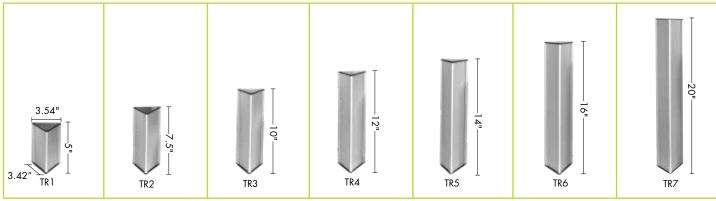
TRIANGULAR

- \
 - \\ The triangular aluminum extruded body with impact-modified molded plastic end caps
 - \\ Allows for wall or ceiling mount
 - \\ Visible from two directions
 - \\ Custom lengths available









All length measurements apply to the extrusion only and exclude the end caps.

CURVED



DKP SERIES

DESK



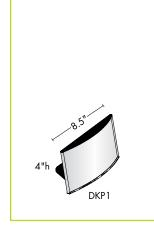


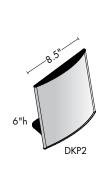




Marketing De

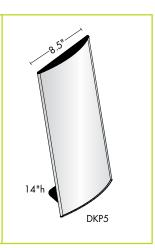
The **DKP series** of standing desk frames consists of high quality, powder-coated black anodized silver extruded aluminum body with a black plastic top cap and black steel foot plate. Its clear, non-glare lens and suction cup come standard. Custom lengths available.

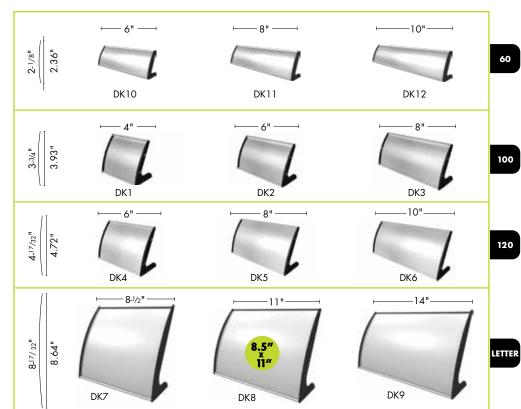












All length measurements apply to the extrusion only and exclude the end caps.

DK SERIES

DESK



The **DK series** of standing desk frames offers impact-modified plastic molded end caps that double as feet for desk or table top use and a high quality, extruded aluminum body with anodized silver or satin powder-coated black finish. Clear, non-glare lens comes standard. Custom lengths available.

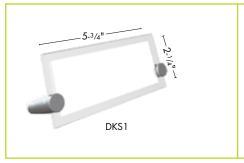
ACRYLIC

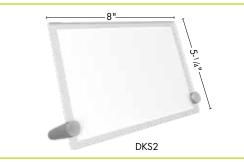
DESK

The **DKS** series of standing desk frames features two clear acrylic protective plates that protect your print and brushed silver aluminum support feet for a sharp and modern look. Comes in two standard sizes.











silver aluminum feet detach from clear acrylic plates for easy graphic insertion


CONCAVE

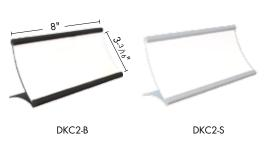
DESK

These sleekly designed **CONCAVE** desk frames are constructed of high-quality extruded aluminum. The lens slides in and out for easy print replacements. Comes standard in anodized silver or satin powder-coated black finish in two standard sizes.



Dimensions above are graphic sizes only.







lens and graphic slide out for easy replacement



SIGNPRO

PLEXI

DESK

The **DKD** line of desk frames combines a stable domed, brushed silver aluminum holder with an elegant protective acrylic folded pocket providing a modern double-sided option and allows easy graphic changes. Comes in four standard sizes.

Dimensions above are graphic sizes only.



DESK



SIZE	PORTRAIT	LANDSCAPE	# OF SUPPORT FEET
8.5" x 11"	DKSNAP-1-P	DKSNAP-1-L	1
11" x 14"	DKSNAP-2-P	DKSNAP-2-L	1
11" x 17"	DKSNAP-11-P	DKSNAP-11-L	1
12" x 18"	DKSNAP-12-P	DKSNAP-12-L	1
14" x 22"	-	DKSNAP-3-L	2
16" x 20"	DKSNAP-4-P	DKSNAP-4-L	2
20" x 24"	-	DKSNAP-5-L	2

The **DK** Snap desk frames are available in a range of sizes and in black or silver. These front-loading desk frames snap open for quick and easy graphic changes. Includes clear non-glare protective lens.



SNAP-EDGE

TRAPPA

- - \\ Silver or black anodized finish with precision mitered corners
 - \\ Snaps open for quick and easy graphic changes
 - \\ No tools required
 - \\ Aluminum extrusions mounted to a high-impact polystyrene backer
 - \\ Comes with clear non-glare lens, mounting hardware
 - \\ Protective sheet material: PVC

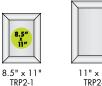






Dimensions below refer to size of printed graphic only

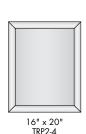


















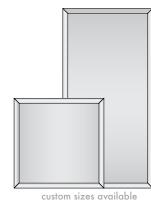
20" x 24" TRP2-5











SNAP-EDGE

TRP CUSTOM

- - \\ Trappa Poster Frame offers a simple, elegant snap rail solution for your custom-sized needs.
 - \\ Combines two custom-length spring loaded snap rails with a backer
 - \\ Comes with clear non-glare lens
 - \\ Allows you to mount to a wall just by inserting the poster and snapping the edges shut
 - \\ Rails, backer and lens are cut to size, depending on your graphic dimensions and desired rail length

SUGGES	STED
POPULAR	SIZES

- 8.5" x 11"
- 11" x 17"
- 20" x 24"
- $22'' \times 28''$
- 24" x 36"
- $24'' \times 48''$
- 30" x 40"
- 36" x 52"







SNAPPING

SNAP-LED

TRAPPA



- \\ 50,000 hr bulb life
- \\ Evenly distributed light
- \\ Snap frame allows easy graphic changes
- \\ Wall mounting hardware
- \\ Power supply with 78" cord
- \\ One year warranty

CODE

LED-SNAP-04

LED-SNAP-05

frame snaps open from the front



light box cord connects to wall adapter, illuminating the frame







LED diffuser panel ensures even light distribution and brightness


POSTER SNAPPER DISPLAY

SIZE

30"w x 40"h

36"w x 48"h

hanging options:



nylon line



S-hook


POSTER SNAPPER

TRAPPA

- \\ Creates a clean, simple, elegant look
 - \\ Hanging clips feature a top opening for clear nylon line mount as well as a recessed pocket for S-hook suspension
 - \\ Adjustable hanging clips
 - \\ Rails snap open and shut for quick graphic changes
 - \\ Comes in four different standard widths: 24", 30", 36" and 48"
 - \\ Custom-cut width available up to 60"



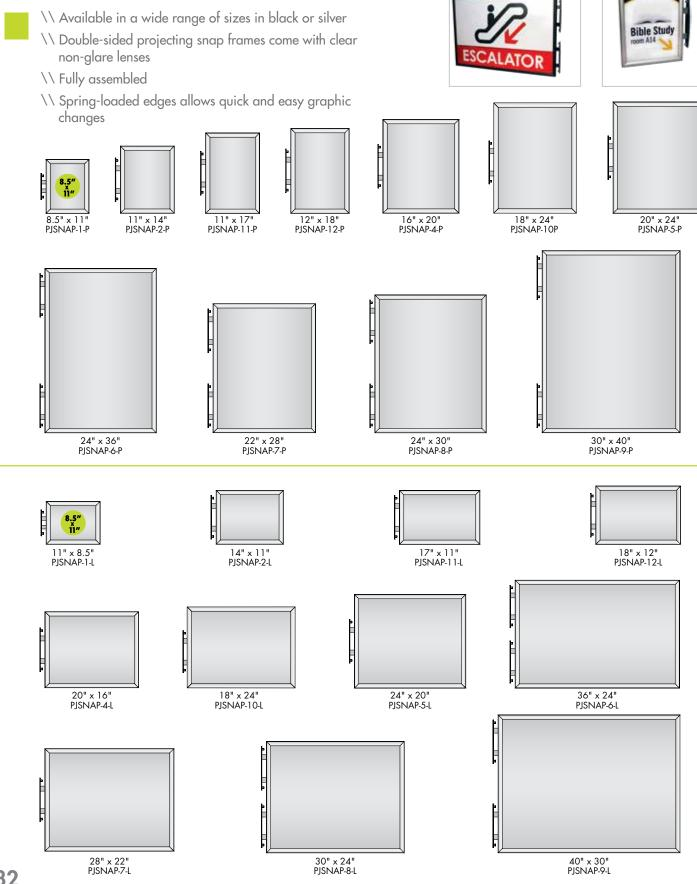
snap graphic rail for easy change-out



snap rail

PJ-SNAP

PROJECTING





SNAPPING

SUSP-SNAP

SUSPENDED








- \\ Available in a wide range of sizes in black or silver
- \\ Double-sided projecting snap frames come with clear non-glare lenses
- \\ Fully assembled






























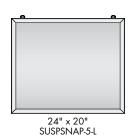


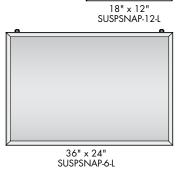
14" x 11" SUSPSNAP-2-L




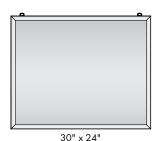


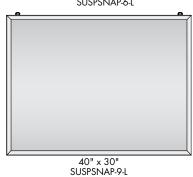












30" x 24" SUSPSNAP-8-L

CASE STUDY

WAYFINDING

Wayfinding Signage Case Study Laurel Toyota

The results were fantastic! The professional staff of graphic designers and installers did a perfect job in all aspects of the project.







photos courtesy of Minahan Signs

Signage Challenge

Laurel Toyota was in need of directional and wayfinding signage to help clients feel welcome and comfortable navigating through the facility. Toyota was looking for an affordable solution, provided by a local contact they could constantly be in touch with.

Wayfinding Sign Solutions: Ideal for Churches, Hospitals and Schools

Wayfinding sign solutions are ideal to help visitors and staff of churches, hospitals, schools and more find their way and easily navigate the facility.















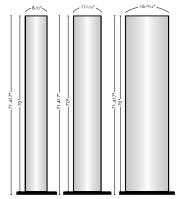
DISPLAYS

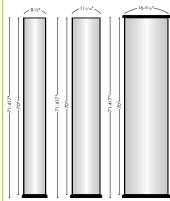
PYLONS

DISPLAYS

INFO CENTERS

8-1/2"







variable frame size options add versatility











PYL-DBL Series PYL-DBL

- \\ Double-sided standing pylon display
- \\ Choice of silver or black frames/extrusions
- \\ Black laminate bottom plate with steel support plates
- \\ Includes clear non-glare protective lenses
- \\ Requires assembly

PYL-TR Series PYL-TR

- \\ Triangular shaped standing pylon display
- \\ Choice of silver or black frames/extrusions
- \\ Black laminate bottom plate with steel support plates
- \\ Black powder coated steel top plate for PYL-TR1 & 2/Thermoformed plateon PYL-TR3
- \\ Includes clear non-glare protective lenses
- \\ Requires assembly

IC-TR Series

IC-TR


- \\ Triangular shape
- \\ Silver or black curved high quality aluminum extrusions
- \\ Silver aluminum post, silver steel domed foot plate
- \\ Black powder-coated steel top and bottom plate
- \\ Clear non-glare protective lenses can be removed for a quick graphic change
- \\ Custom heights available
- \\ Requires assembly

IC-DBL Series

IC-DBL

- \\ Silver or black curved high quality aluminum extrusions
- \\ Silver aluminum post, silver steel domed foot plate
- \\ Black powder-coated steel bottom plate, black molded plastic top plate
- \\ Clear non-glare protective lenses can be removed for a quick graphic change
- \\ Double sided
- \\ Custom heights available
- \\ Requires assembly





www.signmakershandbook.com